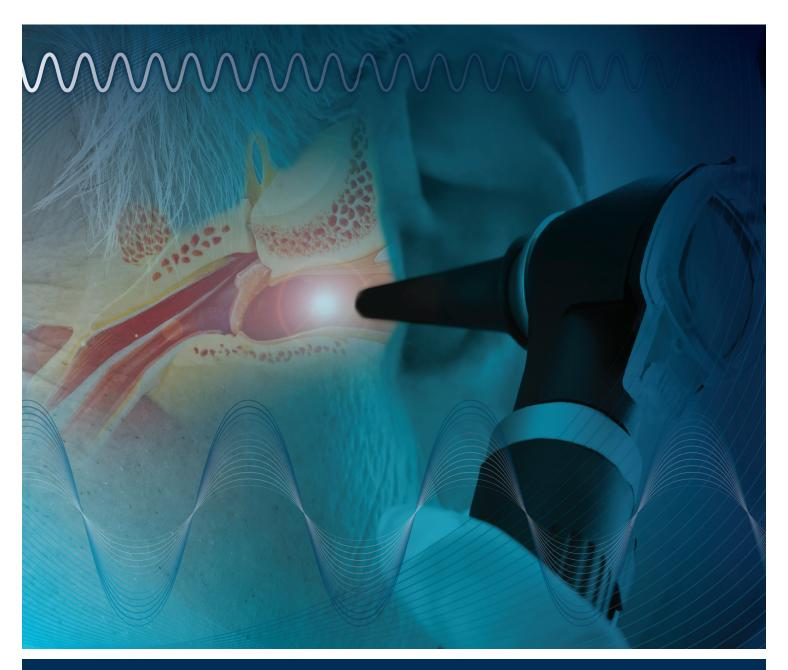


The OTO OBSERVER

The Newsletter of the Department of Otolaryngology





Winter 2017

115040 - Oto Observer Winter 2017.indd 1 1/5/17 10:06 AM

DEAR READERS,



Augusta University
Department of Otolaryngology —
Head and Neck Surgery
1120 15th St. BP-4109
Augusta, GA 30912

Academic Ofc: 706-721-6100 Appointments: 706-721-4400

Fax: 706-721-0112 augustahealth.org/ent

augusta.edu/mcg/otolaryngology


We began this academic year with a strategic planning retreat in order to reaffirm our goals and focus our energy in needed areas and improve the quality of great care we already provide to our patients. Strategic planning retreats are re-energizing as they create excitement to already established routines and bring out new goals and objectives. But nothing was more exciting than having our residency program complement expand by one resident every other year. In addition, we received full accreditation without any citations. I would like to thank all our faculty members, residents/fellows and staff, since all contributed to accomplish this, especially our Program Director, Michael Groves. To top that off, we had three new residents start this summer, all matched in the top eight spots of our rank list. This reaffirms the magnitude of the quality of resident education we offer. I hope all our alumni will be proud of this as much as we are and feel confident of the quality of residency training they received at Augusta University's Medical College of Georgia.

We are in the process of making changes to our end of the year Porubsky Symposium and graduation event to allow focus on our alumni, get them involved and honor their accomplishments. For that we are changing our event's name to "Porubsky Symposium and Alumni Event." More to come in the near future. I hope our alumni will be excited about their alma mater and return to see the new Department of Otolaryngology-Head and Neck Surgery. Best wishes for a happy and healthy New Year!

Sourfortung

Brofessor and Chairman De

Professor and Chairman, Department of Otolaryngology-Head and Neck Surgery Edward S. Porubsky, MD Distinguished Chair in Otolaryngology skountakis@augusta.edu



3

IN THIS ISSUE

WINTER 2017

The Oto Observer is produced biannually by the Medical College of Georgia Department of Otolaryngology and the Augusta University Division of Communications and Marketing. Please direct comments or questions to marketing@augusta.edu.

FACULTY HIGHLIGHTS	4
Faculty Honors Welcome Mohammad Seyyedi Consultant of the Year Changes in Audiology	
CLINICAL SPOTLIGHT	6
Case Report	
ACADEMIC HIGHLIGHTS	8
2016 Porubsky Symposium Presence at National Meetings Visiting Professor Series	
RESIDENT & ALUMNI NEWS Hail and Farewell Dr. Murray Grossan- '48 MCG Alumnus	9
RESEARCHSelected Publications	10
TEAM REFERRAL/ CONVENIENT LOCATIONS	11

FACULTY HIGHLIGHTS

FACULTY HONORS



Dr. J. Ken Byrd was an invited speaker at the Georgia Society of Otolaryngology-HNS Fall Meeting, presented a poster at the North American Skull Base Society Meeting, and was a panelist at the 7th World Congress for Endoscopic Surgery of the Skull Base and Brain.



Dr. Michael Groves was elected to serve on the Curriculum Oversight Committee of the Medical College of Georgia Faculty Senate at Augusta University.



Dr. Stil Kountakis was the graduation speaker for West Virginia University and was a visiting professor at Venizeleio Hospital in Crete.



Dr. Gregory Postma was an examiner for the American Board of Otolaryngology oral exam, a visiting professor at Massachusetts Eye and Ear Infirmary, and an invited speaker at the European Laryngological Society Meeting in Genoa, Italy, the 11th Annual Advanced Practices in Voice and Dysphagia in Las Vegas, and the 9th Manchester Phonosurgery & Neurolaryngology Course at the University of Manchester in Manchester, UK. He was also invited to serve as a member of the Scientific Committee of the European Laryngological Society.



Dr. Drew Prosser was awarded a CORE grant from the American Society of Pediatric Otolaryngology for his research on "Characterizing xenograft models of recurrent respiratory papillomatomas".



Dr. David Terris was elected vice-chair of the Otolaryngology Resident Review Committee, elected inaugural chair of the new Endocrine Surgery Section of the American Head & Neck Society and received a presidential citation from the AHNS. He was visiting professor at the Institut Gustave-Roussy in Paris and the Rabin Medical Center in Israel and an invited speaker at the Ohio Society of Otolaryngology annual meeting and the NC/SC Society of Otolaryngology annual meeting.

WELCOME MOHAMMAD SEYYEDI



Mohammad Seyyedi, MD

We are pleased to announce that Dr. Mohammad Seyyedi has joined the department as assistant professor of otology/neurotology. Seyyedi earned his medical degree at the Tehran University of Medical Sciences and completed his residency in otolaryngology-head and neck surgery at Mashhad University of Medical Sciences. He completed a research fellowship at the Massachusetts Eye and Ear Infirmary at Harvard University under the supervision of Dr. Joseph Nadol. He then completed two fellowships in otology/neurotology at the Paparella Ear, Head & Neck Institute at the University of Minnesota and the Christiana Care Health System in Wilmington, Delaware, under the direction of Dr. Michael Teixido.

Seyyedi specializes in the management of disorders of the ear and temporal bone including hearing loss/deafness, vestibular and balance disorders, vestibular migraine, bone-anchored hearing aid implants and cochlear implants.

CONSULTANT OF THE YEAR

We are pleased to announce that Dr. Waleed F. Mourad was the unanimous selection for the Department of Otolaryngology Consultant of the Year for 2016. Mourad is an associate professor in the Department of Radiation Oncology and co-leader of the Head and Neck Multidisciplinary Program at the Georgia Cancer Center at Augusta University. He trained extensively in brachytherapy procedures for head and neck cancers and intraoperative radiation therapy programs (IORT), and started a comprehensive radiation oncology program at Augusta University for head and neck tumors including brachytherapy and IORT to treat locally advanced tumors, recurrent tumors and previously irradiated patients. We are extremely grateful for the care that Dr. Mourad provides our patients.



Waleed Mourad, MD

CHANGES IN AUDIOLOGY



Sarah King, AuD

There have been several changes in our Audiology division. Dr. Sarah King was promoted to director of audiology. She is excited about this new position and is working diligently to increase patient volume, throughput and satisfaction.

We recruited Dr. Laura Barber as our third audiologist. Barber comes from Aiken, South Carolina, and brings great experience with her. She specializes in vestibular/balance evaluations, diagnostic hearing evaluations, tinnitus evaluation and management, and evaluations and fittings for hearing protection, hearing aids and assistive listening devices.

assistive listening devices.



Laura Barber, AuD

We are increasing our audiology volumes by offering hearing screening to all patients we see in our clinic. Hearing screening is also performed at the Georgia Cancer Center and West Wheeler Clinic. We also plan to start hearing screening in the Internal Medicine and Family Practice clinics. And, finally, we installed a third audiobooth to accommodate our increasing patient load and are currently recruiting for a fourth audiologist.

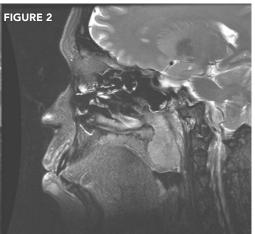
ADENOID CYSTIC CARCINOMA OF THE NASOPHARYNX: AN INTERESTING CASE

- CAMILO REYES-GELVES, MD, J. KENNETH BYRD, MD

OTO OBSERVER

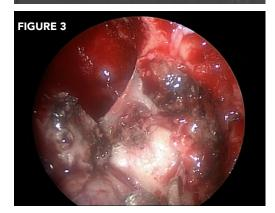


Case Presentation – A 46-year-old female presented to a local otolaryngologist with complaints of left ear fullness and decreased hearing. Her otolaryngologist noted fluid in the middle ear space on the left side only. She had no history of otitis media or significant allergies. Nasal endoscopy was performed, which revealed a large, smooth, submucosal mass of the left nasopharynx obstructing the Eustachian tube. A biopsy was performed under anesthesia, which was described as a "basaloid neoplasm" by the pathologist. She was referred to the Head and Neck Multidisciplinary Tumor Board at Augusta University for further evaluation and management.



Figures 1 and 2 are axial and sagittal MRI images demonstrating an enhancing, submucosal tumor 3 x 3 x 4 cm in size, medial to the internal carotid artery and abutting the medial pterygoid muscle, with erosion of the floor of the sphenoid sinus. Enhancement of the descending palatine and vidian nerves was noted on imaging. The head and neck pathologist reviewed the outside biopsy, and the diagnosis of adenoid cystic carcinoma, cribriform pattern, stage T3N0M0 was made.

The patient was taken to the operating room in November 2015 for endoscopic resection. A right-sided nasoseptal flap was raised due to planned sacrifice of the left nasoseptal artery during the transpterygoid approach. Wide bilateral sphenoidotomies and a small posterior septectomy were made to allow for visualization and four-handed dissection by two surgeons. A left-sided medial maxillectomy was performed prior to entering the pterygopalatine fossa, where the descending palatine and vidian nerves (Figure 3) were biopsied by frozen section. The pterygoid plates were drilled to allow for entrance into the infratemporal fossa, and the vidian canal and sphenoid floor were drilled posteriorly to the cartilage of the foramen lacerum.

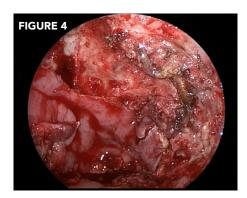


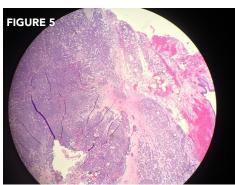
After bone removal was adequate, tumor debulking was performed to facilitate manipulation. The tumor was removed with a margin of prevertebral musculature off the lower clivus posteriorly, and dissection was taken laterally through the palatal musculature to the medial pterygoid muscle. After V3 was identified in the infratemporal fossa, the internal carotid artery was localized with a Doppler probe. Using these landmarks, the tumor was dissected free laterally and superiorly. Transorally, the soft palate was elevated into the nasopharynx, allowing resection of the involved portions. The nasoseptal flap was rotated over the defect and secured with nasal packing (Figure 4).

Final pathology demonstrated a mixed cribriform and solid pattern with high-grade features and necrosis (Figure 5). The distal vidian nerve was

positive for perineural invasion, but a more proximal sample at the foramen lacerum was negative. She was treated with postoperative intensity-modulated radiotherapy and is currently alive without evidence of disease at nine months post-treatment.

Discussion – Adenoid cystic carcinoma (ACC) accounts for 3 to 5 percent of all head and neck malignancies, arising most frequently in minor salivary glands. It is the third most common sinonasal malignancy overall, following





squamous cell carcinoma and adenocarcinoma. Within the sinonasal tract, 47-60 percent arise from the maxillary sinus and 25-30 percent from the nasal cavity.1,2 ACC of the nasopharynx is very rare, making up less than 0.5 percent of nasopharyngeal cancers and with fewer than 100 cases reported in the literature.3

Histologically, cribriform (most common) and tubular patterns exhibit low-grade features, and the solid, high-grade pattern confers a worse prognosis. Perineural invasion is common in adenoid cystic carcinoma and should be assessed preoperatively by thin-section, contrasted MRI. Approximately 60 percent of skull base ACC have been reported to exhibit perineural spread.4 Nevertheless, the role of perineural spread on survival is still debated, as some studies have demonstrated that perineural invasion is not associated with outcome.5,6 When possible, however, large nerves in the area should be biopsied and cleared by frozen section extradurally to theoretically prevent spread to the central nervous system.

Surgery followed by postoperative radiation is the treatment of choice for adenoid cystic carcinoma of the skull base. Complete resection with negative margins, when possible, is associated with better outcome. A recent meta-analysis of skull base ACC concluded that positive or close tumor margins and tumor located in the ethmoid or sphenoid sinuses were significant predictors of poor outcome.6 Surgical approach, endoscopic vs. open, must be selected according to patient tumor location

in relation to neurovascular structures. Although no study has directly compared approaches, the endoscopic approach to the anterior cranial base appears to produce acceptable oncologic outcomes in appropriately selected patients.7 Intensity-modulated radiotherapy is the most frequently used modality postoperatively, although there may be a role for stereotactic radiosurgery or proton radiation in some cases.8 There is no clear benefit to chemotherapy in

the treatment of ACC, as in other salivary malignancies. Regional lymphatic metastases are rare, and therefore, elective neck dissection is not warranted. However, hematogenous spread can be seen in up to 30-40 percent of cases to the lungs and long bones and may occur even after 10 years. With aggressive, multidisciplinary treatment, five- and 10-year overall survival may be as high as 78 percent and 50 percent, respectively, although a significant number of these patients will be alive with disease.9 Local recurrences and isolated metastases may be re-resected endoscopically and/or treated with stereotactic radiosurgery.

In this patient, early diagnosis allowed for complete endoscopic resection with negative margins. As in other sinonasal and nasopharyngeal tumors, symptoms may be vague and lead to advanced stage at the time of diagnosis. In this case, the referring otolaryngologist performed nasopharyngoscopy due to the unilateral middle ear effusion, leading to diagnosis of the tumor. The correct diagnosis of ACC by the pathologist, rather than nasopharyngeal carcinoma, was particularly important in selecting appropriate treatment for this patient. Undifferentiated nasopharyngeal carcinoma, which may look similar to the solid pattern of ACC in a limited biopsy, is primarily treated with radiation or concurrent chemoradiation, which is not an effective treatment for adenoid cystic carcinoma.

References

- 1. Barnes L, Tse LL., Hunt J., et al. In: Tumors of the Nasal Cavity. WHO and TNM Classification.
- 2. Haerle SK, Gullane PJ, Witterick IJ, Zweifel C, Gentili F. Sinonasal carcinomas: epidemiology, pathology, and management. Neurosurg Clin N Am. 2013;24(1):39-49. doi:10.1016/j.nec.2012.08.004.
- 3. Liu T-R, Yang A-K, Guo X, et al. Adenoid cystic carcinoma of the nasopharynx: 27-year experience. The Laryngoscope. 2008;118(11):1981-1988. doi:10.1097/MLG.0b013e3181801d23.
- 4. Howard DJ, Lund VJ, Wei WI. Craniofacial resection for tumors of the nasal cavity and paranasal sinuses: a 25-year experience. Head Neck. 2006;28(10):867-873. doi:10.1002/hed.20432.
- 5. Garden AS, Weber RS, Ang KK, Morrison WH, Matre J, Peters LJ. Postoperative radiation therapy for malignant tumors of minor salivary glands. Outcome and patterns of failure. Cancer. 1994;73(10):2563-2569.
- 6. Amit M, Binenbaum Y, Sharma K, et al. Adenoid Cystic Carcinoma of the Nasal Cavity and Paranasal Sinuses: A Meta-Analysis. J Neurol Surg Part B Skull Base. 2013;74(3):118-125. doi:10.1055/s-0033-1347358.
- 7. Hanna E, DeMonte F, Ibrahim S, Roberts D, Levine N, Kupferman M. Endoscopic resection of sinonasal cancers with and without craniotomy: oncologic results. Arch Otolaryngol Head Neck Surg. 2009;135(12):1219-1224. doi:10.1001/archoto.2009.173.
- 8. Pommier P, Liebsch NJ, Deschler DG, et al. Proton beam radiation therapy for skull base adenoid cystic carcinoma. Arch Otolaryngol Head Neck Surg. 2006;132(11):1242-1249. doi:10.1001/archotol.132.11.1242.
- 9. Ramakrishna R, Raza SM, Kupferman M, Hanna E, DeMonte F. Adenoid cystic carcinoma of the skull base: results with an aggressive multidisciplinary approach. J Neurosurg. 2016;124(1):115-121. doi:10.3171/2015.1.JNS142462.

augusta.edu/mcg/otolaryngology Winter 2017 OTO OBSERVER

2016 PORUBSKY | SYMPOSIUM AND RESIDENT GRADUATION



Ted Teknos, MD

Our Porubsky graduation symposium was extremely successful. Our quest of honor was Dr. Ted Teknos, professor and chairman of otolaryngology at The Ohio State University. He is known worldwide in the circle of head and neck surgery. All lectures were immensely interesting, and the research presented was outstanding.

Our graduation reception and dinner was hosted at West Lake Country Club for the first time, and everyone was extremely pleased. Not only was the food excellent, but we also spent precious time with the families of graduating residents. There were fun outdoor activities such as cornhole and a putting contest on the practice green. Talking about golf, the Postma clan won the annual Porubsky golf event. Congratulations to everyone!



2016 Resident Graduates: Drs. Jamie Segel, Lauren White, Mickey Fisher



DEPARTMENTAL PRESENCE AT NATIONAL MEETINGS

Everyone in the department has been busy with academic projects and manuscript preparations. We participated in the 2016 Triological Society Combined Sections Meeting in Miami Beach, Florida, where six faculty, one fellow and one resident provided five oral presentations and one panel discussion. Topics included obstructive sleep apnea in the pediatric population, chronic sinusitis and gastroesophageal reflux disease and the multidisciplinary management of the head and neck cancer patient.

We also participated in the North American Skull Base Society Annual Meeting where two faculty, one fellow and one resident provided three oral presentations and two lectures. We had a presence at the Combined Otolaryngology Spring Meetings where four faculty and two residents provided seven posters and four oral presentations, and at the American Academy of Otolaryngology–Head and Neck Surgery and American Rhinologic Society Annual Meetings where four faculty provided one poster presentation, three instruction courses and one panel discussion.

We continue to lead in mentoring medical student research. We have hosted Dean's Summer Medical Student Research Fellows for 10 years now, and this summer, we mentored three additional students. All the abstracts will be submitted to national scientific meetings and congresses.

2017 Visiting Professor Series

February 7, 2017 Kathleen McKie, MD

Associate Professor, Division of Pulmonology Department of Pediatrics, Augusta University "Cystic Fibrosis Update and the Role of Sinus Surgery"

April 11, 2017 John Krouse, MD, PhD, MBA

Professor and Chairman Department of Otolaryngology-HNS Lewis Katz School of Medicine at Temple University Philadelphia, Pennsylvania "The Unified Airway"

May 2, 2017 D. Gregory Farwell, MD, FACS

Professor, Department of Otolaryngology-HNS Director, Head & Neck Oncology and Microvascular Surgery, UC Davis Health System, Sacramento, California

"From Trauma to Transplants: Rethinking Reconstructive Surgery"

RESIDENT & ALUMNI NEWS

HAIL



Luke Edelmayer Virginia Commonwealth University PGY-1 Resident



Christopher Johnson Daniel Sharbel Medical College of Georgia at Augusta University PGY-1 Résident



University of Tennessée PGY-1 Resident



Christopher Ito University of South Florida Rhinology-Skull Base Fellow



Mark Fritz New York University Laryngology Fellow



Seth Kay Loyola University Endocrine Surgery Fellow

FAREWELL



Chief Resident Mickey Fisher will join a private practice in Tampa, Florida



Chief Resident Jamie Segel will pursue a head & neck surgery fellowship at Washington University in St. Louis, Missouri



Chief Resident Lauren White will join a private practice in Augusta, Georgia



Rhinology Fellow Camilo Reyes will pursue a head and neck surgery fellowship at Augusta University



Laryngology Fellow Marsha Reuther will join a private practice in San Diego, California



Endocrine Surgery Fellow Jonathan Dell will join a private practice in St. Paul, Minnesota

OTOLARYNGOLOGIST, AUTHOR AND ENTREPRENEUR SPEAKS AT GRAND ROUNDS

- DR. MURRAY GROSSAN, '48 MCG ALUMNUS

Dr. Murray Grossan, MCG Class of 1948, traveled across the country from Beverly Hills, California, to Augusta this past spring to present at the Department of Otolaryngology Grand Rounds. He shared insights in novel techniques in the medical management of patients with chronic sinusitis and his original thinking on drug-free therapies he has developed for tinnitus, empty nose syndrome and allergy.

Affiliated with Cedars-Sinai Medical Center in Los Angeles, Grossan is also the president of Hydro Med Inc., the company which markets and sells his ENT product inventions. He is the author of popular sinus books including Free Yourself from Sinus and Allergy Problems, as well as more than 30 medical articles. He is a regular contributor to the newsletter, "Bottom Line Health."

Grossan is a Lifetime Member of the MCG Alumni Association and a participant in the MCG Host Volunteer Program.



SELECTED PUBLICATIONS

Ellis MA, Gerry DR, **Byrd JK**. Head and neck chondrosarcomas: Analysis of the Surveillance, Epidemiology, and End Results database. Head Neck 38(9):1359-66, 2016.

Byrd JK, Ferris RL. Is there a role for robotic surgery in the treatment of head and neck cancer? Curr Treat Options Oncol 17(6):29, 2016.

Rabatic BM, Zaenger D, Marascio JA, Madden NA, Ciarrocca K, DeRossi S, Amoush A, Shaaban S, Al-Basheer A, Huang K, Solares CA, **Byrd JK, Groves M, Brown J**, Salgueiro M, Pishgou M, Marchan EM, Mott F, Ferguson CL, Mourad WF. Quantitative dose changes due to anatomic and volumetric changes of the parotid glands during concurrent head and neck therapy. Int J Radiat Oncol Biol Phys 96(2S):E673, 2016.

Nettles MK, Pishgou M, Solares CA, **Brown J**, Salgueiro M, **Byrd JK, Groves M**, Shaaban S, Reyes S, Ciarrocca K, Mott F, **Postma G**, DeRossi S, **Kountakis S**, Mourad WF, Rabatic BM. Head and neck lymphedema: Reducing a growing problem. Int J Radiat Oncol Biol Phys. 96(2S):E507, 2016.

Shaaban S, Rabatic BM, Madden N, Zaenger D, Marascio JA, **Byrd JK, Groves M**, Solares CA, Weinberger PM, Marchan EM, Al-Basheer A, Amoush A, Aletan M, Pishgou M, Ciarrocca K, Salgueiro M, Ferguson CL, DeRossi S, Mott F, Mourad WF. Risk of second primary malignancy in head and neck cancer patients: A population-based study. Int J Radiat Oncol Biol Phys 96(2S):E392, 2016.

Rabatic BM, Zaenger D, Madden NA, Marascio JA, Ciarrocca K, DeRossi S, Amoush A, Al-Basheer A, Green A, Huang K, Solares CA, **Groves M, Byrd JK, Brown J**, Salgueiro M, Shaaban S, Pishgou M, Mott F, Ferguson CL, Mourad WF. Dynamic changes of major salivary glands during head and neck intensity modulated radiation therapy. Int J Radiat Oncol Biol Phys 96(2S):E391, 2016.

Carroll DJ, **Byrd JK**, Harris GF. The feasibility of pediatric TORS for lingual thyroglossal duct cyst. Int J Pediatr Otorhinolaryngol 88:109-12, 2016.

Yelverton JC, Holmes TW, Johnson CM, Gelves CR, **Kountakis SE**. Effectiveness of leukotriene receptor antagonism in the postoperative management of chronic rhinosinusitis. Int Forum Allergy Rhinol 6(3):243-7, 2016.

Johnson CM, **Postma GN**. Not all Pharyngeal Pouches are Created Equal: Management of "Non-Zenker" Hypopharyngeal Diverticulua. Op Techs in Otol 27:80-85, 2016.

Johnson CM, **Postma GN**. Zenker Diverticulum-Which Surgical Approach Is Superior? JAMA Otolaryngol Head Neck Surg 142(4):401-403, 2016.

Fritz MA, **Postma GN**. Hypopharyngeal strictures and webs. Ear Nose Throat J 95(8):317, 2016.

Fritz MA, Persky MJ, Fang Y, Simpson CB, Amin MR, Akst LM, **Postma GN**. The Accuracy of the Laryngopharyngeal Reflux Diagnosis: Utility of the Stroboscopic Exam. Otolaryngol Head Neck Surg 155(4):629-34, 2016.

Howell RJ, Pate MB, Ishman SL, Isseroff TF, Rubin AD, Soliman AM, **Postma GN**, Pitman MJ. Prospective multi-institutional transnasal esophagoscopy: Predictors of a change in management. Laryngoscope. 126(12):2667-71, 2016.

Duke WS, Vernon HM, **Terris DJ**. Reoperative parathyroidectomy: Overly descended superior adenoma. Otolaryngol Head Neck Surg 154(2):268-71, 2016.

Duke WS, **Terris DJ**. Robotic thyroidectomy: Facelift approach. Curr Surg Rep (In press).

Berber E, Bernet V, Fahey TJ 3rd, Kebebew E, Shaha A, Stack BC Jr, Stang M, Steward DL, **Terris DJ**. American Thyroid Association statement on remote-access thyroid surgery. Thyroid. 26(3):331-7, 2016.

Terris DJ, Stack BC Jr. Parathyroid surgery: Getting it right the first time. Otolaryngol Head Neck Surg 154(2):396, 2016.

Terris DJ. Continuous vagal nerve monitoring: Too much of a good thing? World J Surg 40(3):681-2, 2016.

Haser GC, Tuttle RM, Su HK, Alon EE, Bergman D, Bernet V, Brett E, Cobin R, Dewey EH, Doherty G, Dos Reis LL, Harris J, Klopper J, Lee S, Levine RA, Lepore SJ, Likhterov I, Lupo MA, Machac J, Mandel SJ, Mechanick JI, Mehra S, Milas M, Orloff L, Randolph G, Revenson TA, Roberts KJ, Ross DS, Rowe ME, Smallridge R, **Terris D**, Tufano RP, Urken ML. Active surveillance for papillary thyroid microcarcinoma: New challenges and opportunities for the health care system. Endocr Pract 2016.

Shonka DC Jr, **Terris DJ**. The American Thyroid Association guidelines on voice assessment-Have we done enough? JAMA Otolaryngol Head Neck Surg 142(2):115-6, 2016.

Terris DJ, Chaung K, Duke WS. Mounting evidence of the potential perils associated with continuous intraoperative neuromonitoring. World J Surg 40(3):770-1, 2016.

Segel JM, Duke WS, White JR, Waller JL, **Terris DJ**. Outpatient thyroid surgery: Safety of an optimized protocol in more than 1,000 patients. Surgery. 159(2):518-23, 2016.

Bomeli SR, Duke WS, **Terris DJ**. Robotic thyroid surgery. OA Robotic Surgery (In press).

Books

Terris DJ, Duke WS, Eds. Thyroid and Parathyroid Diseases: Medical and Surgical Management (2nd Edition). Thieme Inc., New York: 2016.

Kountakis SE, Senior B, Eds. The Frontal Sinus (2nd Edition). Springer Verlag, Berlin, Heidelberg, New York: 2016.

OTOLARYNGOLOGY/HEAD & NECK SURGERY TEAM

Chairman

Stil Kountakis, MD, PhD

Vice-Chairman

Gregory Postma, MD

Audiology

Laura Barber, AuD Sarah King, AuD Sarah Storey, AuD

Endocrine Surgery

Edward Chin, MD Rene Harper, MD Anthony Mulloy, DO Laura Mulloy, DO Darko Pucar, MD David Terris, MD

Facial Plastics and Reconstructive Surgery

Jimmy Brown, DDS, MD

No-hassle referrals

Your time is valuable. To make an appointment for your patient, please call:

Otolaryngology/Head and Neck Surgery Appointments

Adults 706-721-4400

Pediatric 706-721-5500

Adult Head &

Neck Cancer 706-721-6744

Department of Otolaryngology-Head and Neck Surgery

Augusta University 1120 15th Street, Suite BP 4109 Augusta, GA 30912 706-721-6100

General Otolaryngology

Michael Groves, MD Arthur Torsiglieri, MD

Head & Neck Surgery/Oncology

Jimmy Brown, DDS, MD J. Kenneth Byrd, MD Scott DeRossi, DMD Michael W. Groves, MD Darko Pucar, MD, PhD John Vender, MD Heather Bentley, FNP-C

Laryngology

William Pearson Jr., PhD Gregory Postma, MD

Otology/Neurotology

Marc LeDuc, PA-C Mohammad Seyyedi, MD

Pediatric Otolaryngology

Jack Borders Jr., MD J. Drew Prosser, MD Brian Shirley, CPNP

Rhinology/Skull Base Surgery

J. Kenneth Byrd, MD Stil Kountakis, MD, PhD

Introducing a new physician referral tool making it simple for you and your patients – **augustahealth.org/referral**

Convenient Locations

PEDIATRIC

AUGUSTA

CHOG 706-721-8522 West Wheeler 706-664-9803

GREENSBORO

Lake Oconee 706-453-9803

WASHINGTON

Wills Memorial 706-678-9334

ADULT

AUGUSTA

GRMC 706-721-CARE

GREENSBORO

Lake Oconee 706-453-9803

WASHINGTON

Wills Memorial 706-678-9334

augusta.edu/mcg/otolaryngology Winter 2017 OTO OBSERVER



Augusta University Communications and Marketing 1120 15th Street, AD 1121 Augusta, Georgia 30912

Non-Profit Organization U.S. Postage **PAID** Augusta, GA

Permit No. 210

CHANGE SERVICE REQUESTED

Augusta University is an Equal Opportunity, Affirmative Action, and Equal Access employer.

Need to update your information? Tell us by email at updateinfo@augusta.edu Go online to augusta.edu/updateinfo Or call us at 706-721-4001

PROFESSIONAL OPPORTUNITIES

Otologist/Neurotologist: We are seeking an Assistant or Associate Professor who wishes to join a thriving academic Neurotology/Otology practice. Fellowship/Postdoctoral training required.

Head and Neck Surgeon: We are seeking an Assistant or Associate Professor who wishes to join a thriving academic head and neck surgery practice. Fellowship training required.

To apply and receive additional information about the support associated with these opportunities, please send a curriculum vitae to Dr. Stil Kountakis, skountakis@augusta.edu.

Fellowships:

- Endocrine/Head and Neck Surgery Contact Dr. David Terris, dterris@augusta.edu
- Rhinology/Skull Base Surgery Contact Dr. Stil Kountakis, skountakis@augusta.edu
- Laryngology Contact Dr. Gregory Postma, gpostma@augusta.edu

EDUCATIONAL EVENTS

Jan 19-21:

Wrong address?

Triological Society Combined Sections Meeting New Orleans, Louisiana triological.org

Mar 29-31:

Southern States Rhinology Symposium Kiawah Island, South Carolina Southernstatesrhinology.org

Apr 26-30:

Combined Otolaryngology Spring Meetings San Diego, California Cosm.md

Jun 16-17:

Fifteenth Annual Porubsky Symposium and Alumni Event Augusta University Campus, Augusta, Georgia augusta.edu/ce/medicalce/2017